
# **APD**

## **Crime Stats**

Mid-Year 2019







#### Albuquerque's Crime Trends

- For 1st Time: All Crime is Down
- ➤ Property Crime: Historic Reductions
- ➤ Violent Crime: Turning the Corner



**2019 MID-YEAR** 

# PROACTIVE POLICING



# Traffic Stops Traffic Stops INCREASED BY 77% since 2016





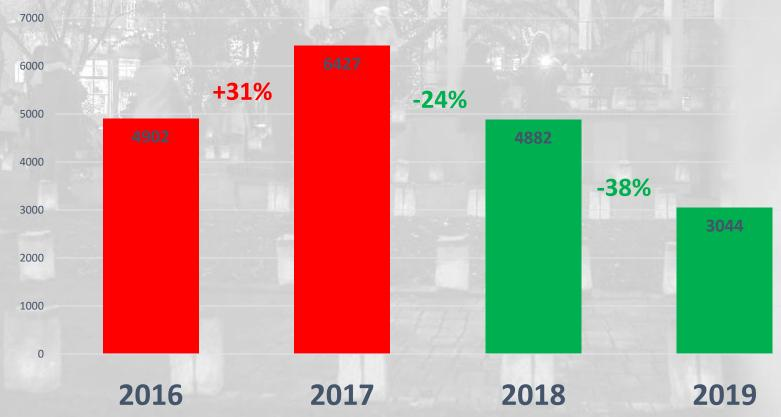
**2019 MID-YEAR** 

# PROPERTY CRIME



## **Auto Burglary - Mid-Year**

53% DECREASE in auto burglaries since 2017





### **Auto Theft - Mid-Year**

51% DECREASE since 2017





## **Commercial Burglary - Mid-Year**

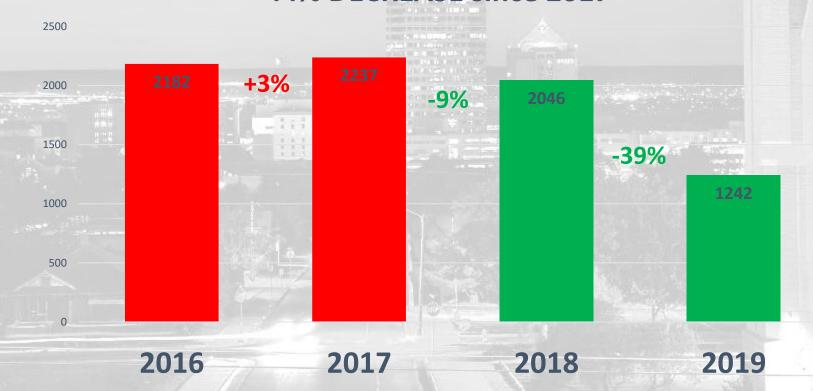
36% DECREASE since 2017





## Residential Burglary - Mid-Year

44% DECREASE since 2017





#### **Property Crime Reduction**

- > Auto Burglary: 53% decrease since 2017
- > Auto Theft: 51% decrease since 2017
- > Commercial Burglary: 36% decrease since 2017
- > Residential Burglary: 44% decrease since 2017



**2019 MID-YEAR** 

# VIOLENT CRIME



# Robbery - Mid-Year Robberies DECREASED by 65% since 2017



Robbery is categorized as violent crime because it involves the use of force.

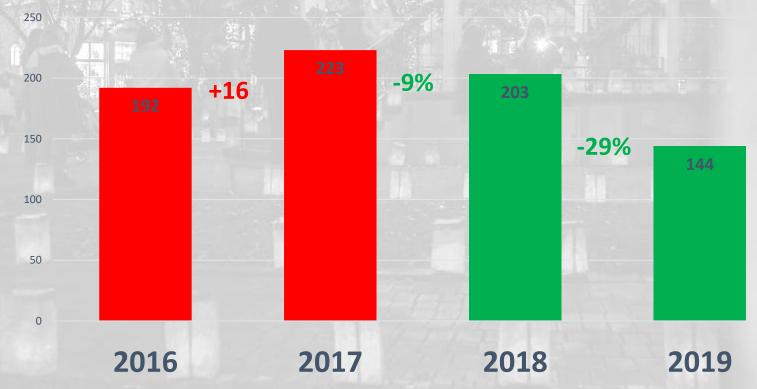


### Homicide - Mid-Year





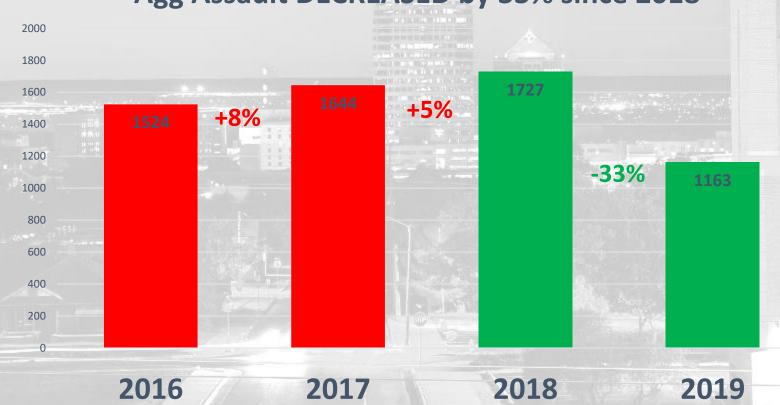
# Rape - Mid-Year Rape DECREASED by 35% since 2017





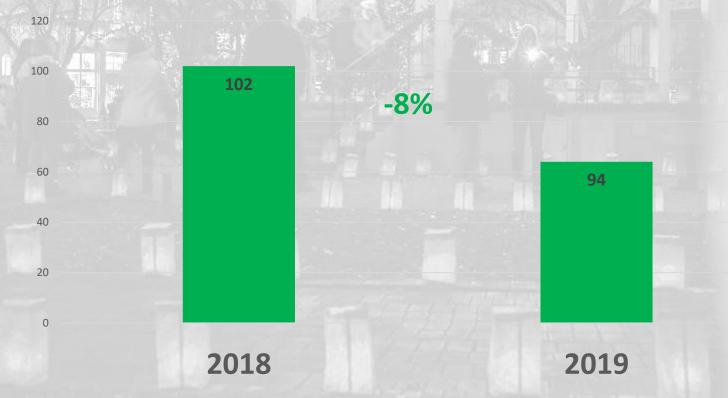
### **Aggravated Assault - Mid-Year**

Agg Assault DECREASED by 33% since 2018





### Shooting with Injury – Mid-Year 19 of 94 were Accidental





#### **Violent Crime Reduction**

- > Robbery: 65% decrease since 2017
- ➤ Homicide: 18% decrease since 2018
- > Rape: 35% decrease since 2017
- > Agg Assault: 33% decrease since 2017
- ➤ Shooting w/Injury: 8% decrease sine 2018



Data Represents the following from RMS:

**Property Crimes** 

Auto Burglary: AUTO BURG, ATMP VTHFT

Auto Theft: AUTO THEFT, AUTO WARMUP, BAIT CAR

Commercial Burglary: COM BURG
Residential Burglary: RES BURG

**Violent Crimes** 

Aggravated Assault: AGGASSAULT, AGGASSLTPO, AGG BATTPO, AGG BATTRY

Homicide: HOMICIDE, MANSLAUGHT

Rape: FORCE RAPE, FRC SODOMY, SEX ASSLT, SEX WEAPON, SEXALT OBJ

Robbery: ROBBERY, INDVROBBER, ROBBERYIND, COMROBBERY, ROBBERYCOM, CARJACKING, HOMEINVASI

Shooting: SHOOTING, SHOTFIRHOL, SHOOT N/IN, SHOOT W/IN

Data Represents the following from CAD:

**Traffic Stops** 

Traffic Stops: TRAFFIC STOP



Data was prepared by Crime Analysis Unit of the Real Time Crime Center, Albuquerque Police Department. Data developed June 26, 2019.

Disclaimer: Numbers are subject to change.

Data represents January – June 2018 as
compared to January – June 2019. Data
Source: Albuquerque Police Department Police
Report Records System. These numbers do not represent Uniformed Crime Reporting numbers.